

## M3-LS-U2-10 Linear Smart Stage

### All-In-One Motion Module

- Smart Stage: Embedded controller, no separate electronics
   Operate directly using I<sup>2</sup>C or SPI ASCI commands -or Evaluate using USB adapter to PC with Pathway™ Software
- Cost-effective, long-life: Suitable for high-volume production
- Small size: 32 x 32 x 10 mm
- High resolution: 0.5 μm with absolute encoding
- High speed: 35 mm/sLong stroke: 10 mm
- Power: 5 V DC input, ~2.3 W when moving, zero to hold
- High repeatability with precision linear guidance



The M3-LS-U2 Linear Smart Stage is a direct-drive, high-precision micro stage built for fast, simple integration into miniature OEM systems. All drive and control functions are embedded into the compact stage assembly – **no external electronics** are needed!

The stage drive is a UTAF2 piezo motor combined with a 0.5  $\mu m$  resolution sensor for precise, repeatable positioning of optics, probes, sensors and more. The piezo motor operates at 5 VDC. No high voltage boost is needed. **Absolute encoding** removes the need to home the stage on power-up, eliminating errors and disruptions in processes and experiments.


The anodized aluminum stage uses linear ball bearing slides with uniform and very low friction. The bearings directly support the motor preload which creates a stable, precise and zero clearance guide system. The base is the maximum space required for installation in your product because the carriage moves within the total length of the base.

This smart stage is designed for long life and is ideal for embedding precision motion into high-volume products.

### Digital Control and Pathway™ Software

The M3-LS-U2-10 Smart Stage can be driven directly via standard I2C or SPI serial protocols. The smart stage microprocessor accepts ASIC high-level motion instructions.

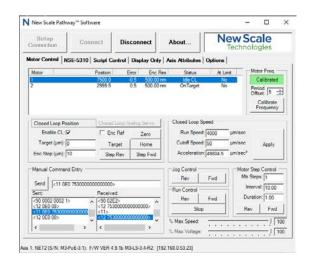
New Scale Pathway<sup>™</sup> software and USB adapter enable PC control. All stage capabilities can be accessed including motion commands, performance diagnostics, stage settings and parameters stored in non-volatile memory. Use the intuitive script generator to create command sequences for automated operation.



The M3-LS-U2 Linear Smart Stage is an ultra-compact positioning stage with submicrometer resolution and absolute encoding. All electronics are built into the stage for simple system integration. This model is a cost-effective solution for high-volume product applications.

#### **APPLICATIONS**

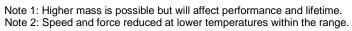
- DNA sequencing instruments
- Wearable medical devices
- Point-of-care diagnostic systems
- Handheld video microscopes
- Portable spectroscopy instruments
- Handheld imaging systems
- Biomedical probing & sampling
- Laser beam steering
- Miniature camera systems
- And much more




New Scale Pathway™ software with easy-touse graphical interface. Control multiple smart stages from one PC screen, or develop your own code using the intuitive scripting tool.


## Specifications (PRELIMINARY)

| M3-LS-U2-10 Linear Smart Stage specifications |                                                                                      |
|-----------------------------------------------|--------------------------------------------------------------------------------------|
| MODEL                                         | M3-LS-U2                                                                             |
| Stroke                                        | 10 mm                                                                                |
| Dimensions                                    | 32 x 32 x 10 mm including controller                                                 |
| Mass of Smart Stage                           | 15 grams including controller                                                        |
| Moving mass (vertical) (note 1)               | ≤ 20 grams recommended                                                               |
| Moving mass (horizontal) (note 1)             | ≤ 40 grams (offset < 10 mm) recommended                                              |
| Force (operating)                             | 0.2 N                                                                                |
| Speed (at operating force)                    | 35 mm/sec                                                                            |
| Closed-loop performance                       |                                                                                      |
| Resolution                                    | 0.5 μm with absolute encoding                                                        |
| Bi-directional repeatability                  | ± 5 μm                                                                               |
| Accuracy                                      | ± 20 μm                                                                              |
| Input Power                                   | ~ 2.3 W peak at max speed and force                                                  |
| Input Voltage                                 | 5 V DC (4.75 V to 5.5 V)                                                             |
| Mechanical stage                              |                                                                                      |
| Static parallelism                            | < 30 μm                                                                              |
| Runout                                        | < 10 μm                                                                              |
| Pitch and yaw                                 | < 1 mrad                                                                             |
| Absolute maximum loads                        | See Chart                                                                            |
| Environment                                   |                                                                                      |
| Relative humidity                             | < 70%                                                                                |
| Operating temperature (note 2)                | -30 °C to +70 °C                                                                     |
| Storage temperature                           | -40 °C to +80 °C                                                                     |
| Lifetime                                      | 50 km                                                                                |
| Compliance                                    | CE / RoHS                                                                            |
| Drive electronics                             | Integrated into the smart stage                                                      |
| Control interface                             | Directly via I <sup>2</sup> C or SPI interface.<br>Indirectly via USB adapter to PC. |
| Standard Cable Length                         | 9 cm                                                                                 |
| Maximum Cable Length                          | 60 cm, > 25 cm requires reduced clock rate                                           |







**Forward Position** 



**Center Position** 



**Reverse Position** 



X-Y Assembly (Centered)

# Single Stage Dimension (Also see Drawing 07463-8-0000)

