

Photoacoustic Imaging Sources

High output energy

Wide output wavelength range

Fast Wavelength Switching

Fiber coupling of the output beam

← Photoacoustic image of a mouse. Courtesy of PhotoSound Technologies, Inc.

2024

Photoacoustic Imaging Sources

Photoacoustic imaging employs the physical property of molecules to briefly heat up and cool down while absorbing a short pulse of light of a certain wavelength Photoacoustic imaging is one of the fastest-growing research areas of non-invasive, high-resolution and high-contrast visualization of both superficial and deep tissues.

This method has a number of advantages over widely used conventional research and diagnostic methods as unlike X-ray, it does not use hazardous irradiation and has a significantly higher imaging resolution compared to conventional ultrasound . Photoacoustic imaging is proven to be very effective in diagnosing breast tumors, skin cancer, thyroid nodules, osteoarthritis and rheumatoid arthritis, early diagnosis of blood vessel disorders and many more. Photoacoustic imaging can also be used for visualization of non-living objects, such as nondestructive inspection of the internal structure and property changes of composite materials and food inspection.

Photoacoustic imaging employs the physical property of molecules to briefly heat up and cool down while absorbing a short pulse of light (couple of nanoseconds) of a certain wavelength. While heating up, molecules expand and while cooling down, they contract. This creates an ultrasound wave which can be captured by ultrasound transducers enabling the ability to locate the origin of sound. The penetration of light into tissue depends on the tissue properties and the pulse energy of the light. Moreover, different chromophores in the tissue can absorb light of different wavelengths, thus giving functional visual information. Photoacoustic Imaging Sources



diode pumped

mobile





table-top

Utilizing many years of experience in the development and production of tunable wavelength, high energy lasers, EKSPLA introduced PhotoSonus series laser sources, which were designed to be used in advanced photoacoustic imaging systems. These laser sources have a wide wavelength range of 660 – 2300 nm, up to 250 mJ of pulse energy and the capability of fiber coupling of the output beam. This makes them a perfect choice for any photoacoustic imaging system for irradiating different tissues and a range of other materials.

Flash-lamp pumped PhotoSonus M laser systems combine a pump laser, OPO and power supply unit into a single mobile cart unit. Having the highest pulse energy of up to 250 mJ this is a perfect laser source for pre-clinical photoacoustic research equipment.

Diode-pumped PhotoSonus X is a low maintenance, high repetition rate (up to 100 Hz) and low noise laser system. Combining an optional internal energy meter and electromechanical shutter with laser self-test capability, this laser is certification-ready for both pre-clinical and clinical use.

A unique, fast-wavelength switching option enables each laser pulse to have a different wavelength in almost any sequence. This could be very useful while tracking changes in molecular properties within a short time period.

Flash-lamp pumped high-energy table-top PhotoSonus T series tunable wavelength laser systems can be used in research labs as a standalone OPO system as well as an irradiation source for photoacoustic imaging systems.



Photoacoustic Imaging Sources

SPECIFICATIONS AT A GLANCE

Not all output specifications may be available simultaneously. Please refer to the catalog page for exact specifications and available options.

Model	Available output wavelengths	Pulse duration ¹⁾	Max repetition rate	Max pulse energy	Page
Diode pumped laser se	ource				
PhotoSonus X	650 – 1300 nm (signal) 1065 – 2600 nm (idler)	2 – 5 ns	100 Hz	90 mJ	4
Mobile flashlamp pum	nped laser source				
PhotoSonus M	660 – 1320 nm (signal) 330 – 659 nm (SH) 1065 – 2300 nm (idler)	3 – 5 ns	20 Hz	180 mJ	8
PhotoSonus M+	660 – 1064 nm (signal) ²⁾ 330 – 530 nm (SH) ³⁾ 1065 – 2300 nm (idler)	3 – 5 ns	10 Hz	250 mJ	8
Table-top flashlamp p	umped laser source				
PhotoSonus T	660 – 1320 nm (signal) 330 – 659 nm (SH) 1065 – 2300 nm (idler)	3 – 5 ns	20 Hz	150 mJ	12
PhotoSonus T+	660 – 1064 nm (signal) ²⁾ 330 – 530 nm (SH) ³⁾ 1065 – 2300 nm (idler)	3 – 5 ns	10 Hz	230 mJ	12
²⁾ Optional signal extended range	de featuring 1 ns rise time and 300 MHz bandw ; 660 – 1320 nm. selected, wavelength range is 330 – 659 nm	ridth oscilloscope.			

³⁾ When extended signal range is selected, wavelength range is 330 – 659 nm.

Due to the constant product improvements, EKSPLA reserves its right to change specifications without advance notice.



Latest information about Industrial Lasers www.ekspla.com





PhotoSonus X



See list of publications written by employing **PhotoSonus** series lasers



High Output Power DPSS Tunable Laser for Photoacoustic Imaging

PhotoSonus X

PhotoSonus X is a perfect solution for photoacoustic imaging in pre-clinical and clinical use and when fast sample scanning is required.

Having high output energy of up to 90 mJ at the peak, a broad wavelength tuning range from 650 to 2600 nm, high pulse repetition rate up to 100 Hz and fast wavelength switching makes it a perfect photoacoustic imaging source for gaining high-resolution images and ensuring high data acquisition rate. Moreover, being built on a diode pumped solid-state laser platform, PhotoSonus X assures significantly quieter operation (< 60 dB) compared with flash-lamp pumped lasers, which is very beneficial for clinical use.

Diode pumped laser technology and well-engineered system design ensures high reliability and low-cost system operation. PhotoSonus X output can be coupled with almost any type of fiber bundle.

With additional options of an internal energy meter and electromechanical shutter with laser self-test capability, PhotoSonus X can be ready for certification in clinical photoacoustic applications.

650 – / 90 mJ /

Features

Ultra-wide signal tuning range from **650** to **1300 nm**

Fully motorized wavelength tuning

Fast wavelength switching

Externally triggerable

High, up to **90 mJ** pulse energy from OPO

100 Hz or **50 Hz** pulse repetition rate

Certification ready

Quiet operation < 60 dB

Integrated DPSS pump laser and OPO into a single housing

Fiber bundle or fiber

Signal and idler through the same output (optional)

Integrated energy meter (optional)

Electromechanical output shutter with laser self-test capability



Learn more about PhotoSonus X www.ekspla.com

< 60 dB



PhotoSonus X

Specifications ¹⁾

Model		PhotoSonus X-50	PhotoSonus X-100		
ОРО					
Wavelength range	Signal	650 – 130	00 nm		
wavelength range	Idler (optional)	1065 – 2600 nm			
OPO output max pulse energy ²⁾		> 90 mJ	> 50 mJ		
Pulse repetition rate ³⁾		50 Hz	100 Hz		
Scanning step	Signal	0.1 nm			
Scanning step	Idler	1 nm			
Pulse duration ⁴⁾		2 – 5 ns			
Signal linewidth ⁵⁾		< 15 cm ⁻¹	< 10 cm ⁻¹		
Typical signal beam diameter (1/e ²) 6)	6 ± 1 n	nm		
Control interfaces		LAN, RS232			
Physical characteristics					
Cooling		Closed loop air-water cooled ⁷⁾			
Unit size (W \times L \times H)		551 × 400 ×	551 × 400 × 162 mm		
Power supply size (W \times L \times H)		483 × 390 × 140 mm			
Umbilical length		0.5 m			
Operating requirements					
Room temperature		18 – 27	″ ℃		
Relative humidity		20 – 80 % (non-condensing)			
Power requirements		100 – 240 VAC, single phase 50/60 Hz			
Power consumption		< 2 kW			
 Due to continuous improvement, all specitio change without notice. The parameters not specifications. They are indications of and will vary with each unit we manufacture otherwise all specifications are measured at the free space output. See ture typical energy levels at different wavelength. 	marked typical are typical performance re. Unless stated at 700 nm. ning curves for	FWHM measured with photodiode featuring 1 ns rise time and			

Performance

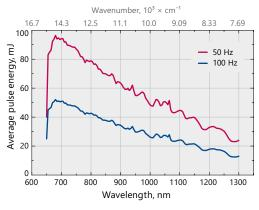
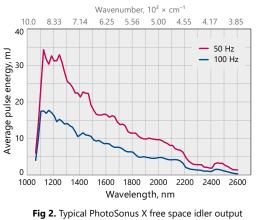


Fig 1. Typical PhotoSonus X free space extended range signal output energy vs. wavelength



energy vs. wavelength



PhotoSonus X

Drawings

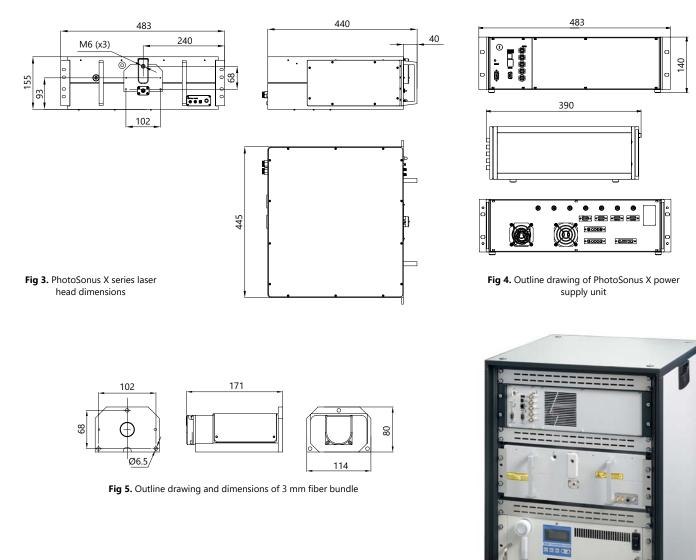


Fig 6. PhotoSonus X laser head with power supply units and cooling chiller installed in one rack

Ordering information

Note: Laser must be connected to the mains electricity all the time. If there will be no mains electricity for longer that 1 hour then laser (system) needs warm up for a few hours before switching on.





PhotoSonus M



See list of publications written by employing **PhotoSonus** series lasers



High Energy, Mobile, Tunable Wavelength Laser Source for Photoacoustic Imaging

PhotoSonus M

Following the demand for high output energies in the photoacoustic market for imaging larger volumes of tissue, PhotoSonus M, an updated high energy tunable laser source for photo-acoustic imaging, was introduced.

Time-tested Ekspla nanosecond pump laser, parametric oscillator, power supply and cooling unit are integrated in a single robust housing to provide mobility, ease of use and low maintenance cost. The highly flexible PhotoSonus M platform makes it easily integrated and used in a photoacoustic imaging system. It is fully motorized and computer controlled, with user trigger outputs and inputs and special options such as motorized switching between OPO signal and idler, motorized attenuator, internal energy meter and electromechanical output shutter.

Recently, a fast wavelength switching option was introduced that enables each laser pulse to have a different wavelength within the entire signal or idler range and at any sequence. This new feature, combining high pulse energy (up to 180 mJ) and wide wavelength tuning range (330 – 2300 nm) makes PhotoSonus M the irreplaceable imaging source for any photo acoustic system.

For even higher sample imaging depth and resolution a PhotoSonus M+, with up to 250 mJ maximum pulse energy, was introduced.

For convenience, the outputs of PhotoSonus M and PhotoSonus M+ lasers can be coupled with almost any type of fiber bundle.

330 – / 250 mJ / 10 Hz 2300 nm / 250 mJ / 20 Hz

Features

High up to **250 mJ** output energy

Wide tuning range from **330** to **2300 nm**

Ultra-wide OPO signal tuning range from **660** to **1320 nm**

10 Hz or **20 Hz** pulse repetition rate

Integrated pump laser, OPO and PSU in single mobile unit

Low maintenance cost

Fiber bundle connectors with safety interlock

Fast wavelength switching within entire signal or idler range between two consecutive pulses

Integrated energy meter (optional)

Motorized attenuator (optional)

Access to pump laser wavelengths 1064/532 nm (optional)

Learn more about PhotoSonus M www.ekspla.com

Rev. 240111



PhotoSonus M

Specifications ¹⁾

Model		PhotoSonus M-10	PhotoSonus M-20	PhotoSonus M+	
OPO					
Signal		660 – 1	660 – 1320 nm		
Wavelength range	SH extension range (optional)	330 – 659 nm		330 – 530 nm (330 – 659 nm ³⁾)	
	Idler (optional)	1065 – 2300 nm			
OPO output MAX pul	se energy ⁴⁾	> 180 mJ	> 160 mJ	> 250 mJ	
Pulse repetition rate		10 Hz	20 Hz	10 Hz	
Scanning stan			0.1 nm		
Scanning step Idler			1 nm		
Pulse duration ⁵⁾		3 – 5 ns			
Signal linewidth 6)		< 10 cm ⁻¹			
Typical signal beam c	liameter (1/e²) 7)	7 ± 2 mm		9 ± 2 mm	
Physical character	ristics				
Unit size (W × L × H mm)		434 × 672 × 887 mm			
Operating require	ements				
Room temperature			18 – 27 °C		
Relative humidity		20 – 80 % (non-condensing)			
Power requirements ⁸	3)	208	or 240 VAC, single phase 50/60	Hz	
Power consumption		< 1.0 kVA	< 1.5 kVA	< 1.5 kVA	
are subject to change without notice. The parameters marked typical are not specifications. They are indications of typical performance and will vary with each unit we manufacture. Unless stated otherwise all specifications are measured at 700 nm. ² Optional signal extended range: 660 – 1320 nm. ³ When extended cional cance is selected		 Measured at the free space output. See t for typical energy levels at different wave FWHM measured with photodiode featur time and 300 MHz bandwidth oscilloscop At 700 nm or higher wavelengths. Measured at the free space output at 700 adjusted as per request. Mains voltage should be specified when 	ilengths. ring 1 ns rise pe. 0 nm. Can be	DANGER: VISIBLE AND/OR INVISIBLE LASER RADIATION AVOID EYE OR SKIN EXPOSURE TO DIRECT, REFLECTED OR SCITTEED RADIATION CLASS 4 LASER PRODUCT	

Performance

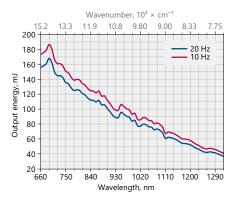
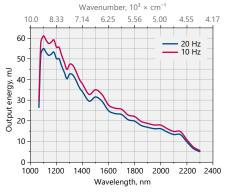
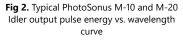


Fig 1. Typical PhotoSonus M-10 and M-20 Extended signal output pulse energy vs. wavelength curve





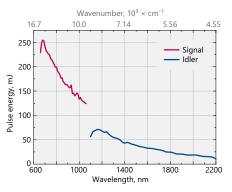


Fig 3. Typical PhotoSonus M+ signal and idler output pulse energy vs. wavelength curve



PhotoSonus M

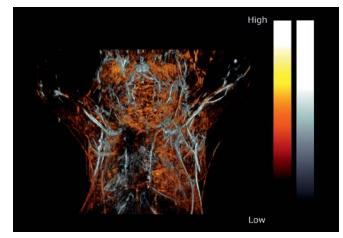
Sample Photoacoustic Images



Photoacoustic image of a mouse.



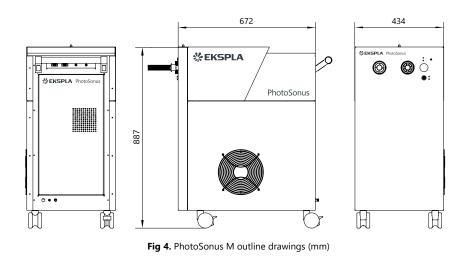
Photoacoustic image of the mouse liver.



Photoacoustic image of the upper torso and brain of a female mouse.

Courtesy of PhotoSound Technologies, Inc.

Drawings



Ordering information

Note: Laser must be connected to the mains electricity all the time. If there will be no mains electricity for longer that 1 hour then laser (system) needs warm up for a few hours before switching on.

PhotoSonus M-10-IDL-SH-ATTN-H-EM-PD

Model	PD → footswitch laser emission control
M → Mobile version M+ → Mobile highest energy version (10 Hz only)	$EM \rightarrow OPO$ energy meter
Repetition rate: $10 \rightarrow 10 \text{ Hz}$ $20 \rightarrow 20 \text{ Hz}$	H → 1064 nm pump wavelength output 2H → 532 nm pump wavelength output
$IDL \rightarrow idler option$	ATTN → OPO attenuator
OPO extension: SH \rightarrow OPO SH extension range	

 $R \rightarrow \text{extension range}$ ER $\rightarrow \text{extended OPO signal range (for M+ model only)}$



PhotoSonus T

BENEFITS

High pulse energy (up to 230 mJ) is highly beneficial for photoacoustics imaging applications

Superior tuning resolution (1 – 2 cm⁻¹) allows recording of high quality spectra

High integration level saves space in the laboratory

Flashlamps replacement without misalignment of the laser cavity saves on maintenance costs

In-house design and manufacturing of complete systems, including pump lasers, guarantees on-time warranty and post warranty services and spares supply

Variety of control interfaces: USB, RS232, optional LAN and WLAN ensures easy control and integration with other equipment

Attenuator and fiber bundle coupling options facilitate incorporation of PhotoSonus T systems into various experimental environments

High Energy Table-Top Tunable Wavelength Lasers for Photoacoustic Imaging

PhotoSonus T

PhotoSonus T series tunable laser seamlessly integrates in a compact housing a nanosecond optical parametric oscillator and Nd:YAG Q-switched laser.

Three models with different output pulse energy values and different repetition rates are offered. The most powerful model has more than 230 mJ pulse energy. Narrow linewidth (<10 cm⁻¹) is nearly constant trough almost whole tuning range, which makes laser suitable for many spectroscopy application.

The device is controlled from the remote keypad or PC using LabVIEW[™] drivers that are supplied with the system. The remote pad features a backlit display that is easy to read even while wearing laser safety glasses.

System is designed for easy and cost-effective maintenance. Replacement of flashlamps can be done without misalignment of the laser cavity and deterioration of laser performance. OPO pump energy monitoring system helps to increase lifetime of the optical components.

Options

Optional items are available allowing optimization of the laser system for Your application, for example:

- / Fiber bundle coupled output;
- / Energy meter;
- / Efficient second harmonic generator for 330-660 nm range;
- / Pulse energy attenuator;
- / Water-air cooled power supply.

Please inquire custom-build versions and options.

Features

Hands-free, automated wavelength tuning from **330** to **2600 nm**

Ultra-wide OPO signal tuning range from **660** to **1320 nm**

Up to **230 mJ** in range 660 – 2600 nm, **35 mJ** in range 330 – 660 nm

Narrow linewidth across tuning range

3-5 ns pulse duration

Remote control via key pad or PC

Separate output port for 532 nm beam. Output for 1064 nm is optional

OPO pump energy monitoring

Fast wavelength switching within entire signal or idler ranges

Applications

- / Photoacoustic imaging
- / Flash photolysis
- / Photobiology
- / Remote sensing
- / Non-linear spectroscopy



Learn more about PhotoSonus T www.ekspla.com

330 - 230 mJ = 3 - 5 ns



PhotoSonus T

Specifications ¹⁾

Model	P	PhotoSonus T-10	PhotoSonus T-20	PhotoSonus T+
ОРО				
	Signal	660–1320 nm	660–1320 nm	660–1064 nm ²⁾
	Idler	1065–2600 nm	1065–2600 nm	1065–2600 nm
wavelengti range	SH (optional)	330–660 nm	330–660 nm	330 – 530 nm (330 – 659 nm) ³⁾
Output max pulse	OPO	150 mJ	130 mJ	230 mJ
energy ⁴⁾	SH	25 mJ	21 mJ	35 mJ
Linewidth 5)		< 10 cm ⁻¹	< 10 cm ⁻¹	< 20 cm ⁻¹
	Signal		1 cm ⁻¹	
Tuning resolution 6)	ldler		1 cm ⁻¹	
-	SH		2 cm ⁻¹	
Pulse duration 7)			3–5 ns	
Typical beam diameter ⁸⁾		7 mm	7 mm	9 mm
Typical beam divergence	9)		<2 mrad	
	Signal beam		horizontal	
Polarization	Idler beam		vertical	
-	SH beam		vertical	
Pump laser ¹⁰⁾				
Pump wavelength			532 nm	
Pulse duration			4 – 6 ns	
Beam quality		"Hat-Top	' in near field. Close to Gaussian i	n far field
Beam divergence			<0.6 mrad	
Pulse energy stability (Sto	dDev)		<2.5 %	
Pulse repetition rate		10 Hz	20 Hz	10 Hz
Physical characteristi	cs			
Unit size (W × L × H)			456 × 821 × 270 mm	
Power supply size (W × L	× H)		330 × 490 × 585 mm	
Umbilical length	,		2.5 m	
Operating requireme	ents			
Water consumption (max			<10 l/min	
Room temperature	. 20 Cj		18–27 °C	
Relative humidity			20–80 % (non-condensing)	
Power requirements ¹²⁾		20	0 – 240 VAC, single phase, 50/60 l	Hz
Power consumption		20	< 1.5 kW	
Cleanliness of the room			not worse than ISO Class 9	
Due to continuous improve change without notice. The specifications. They are indi	ement, all specifications are subje parameters marked typical are r ications of typical performance a manufacture. Unless stated other red at 700 nm and for basic syste	not rise time and 300 N nd Beam diameter is r level and can vary energy.	vith photodiode featuring 1 ns /IHz bandwidth oscilloscope. neasured at 700 nm at the 1/e ² depending on the pump pulse d at the FWHM level at 700 nm.	DANGER: VISIBLE AND/OR INVISIBL LASER RADIATION AVOID EVE OR SE EXPOSURE O DIRECT, REFLECTED O SCATTERED RADIATION CLASS 4 LASER PRODUCT
all specifications are measu without options. ²⁾ Optional signal extended ra	•		ort for the 532 nm beam is	
all specifications are measu without options. ²⁾ Optional signal extended ra ³⁾ When extended signal rang	ge is selected.	¹⁰⁾ Separate output po standard. Output fo	or 1064 nm beam is optional.	
 all specifications are measu without options. ²⁾ Optional signal extended ra ³⁾ When extended signal rang ⁴⁾ See tuning curves for typical 	ge is selected. al outputs at different wavelength	 Separate output po standard. Output fr Pump laser output OPO operation and 	or 1064 nm beam is optional. will be optimized for the best d specification may vary with	
 all specifications are measu without options. ²⁾ Optional signal extended ra ³⁾ When extended signal rang ⁴⁾ See tuning curves for typica ⁵⁾ At 700 nm or higher wavelet 	ge is selected. al outputs at different wavelength	 Separate output por standard. Output for Pump laser output OPO operation and each unit we manu is 	or 1064 nm beam is optional. will be optimized for the best d specification may vary with	

PhotoSonus T

Performance

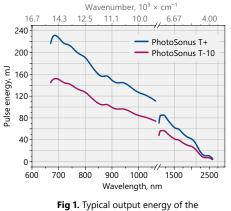


Fig 1. Typical output energy of the PhotoSonus T tunable wavelength systems

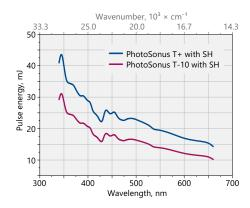


Fig 2. Typical output energy of the PhotoSonus T tunable wavelength systems with SH option

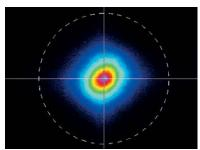


Fig 3. Typical far field beam profile of PhotoSonus T laser at 800 nm

Ordering information

Note: Laser must be connected to the mains electricity all the time. If there will be no mains electricity for longer that 1 hour then laser (system) needs warm up for a few hours before switching on.

PhotoSonus T-10-SH-FBC-ATTN-H-EM-AW10-TrigBox-110VAC

Model

- $\begin{array}{rrr} T & \rightarrow & \mbox{Table-top version} \\ T+ & \rightarrow & \mbox{Table-top highest} \\ & & \mbox{energy version} \end{array}$
 - (10 Hz only)

Repetition rate:

 $\begin{array}{rcl} 10 & \rightarrow & 10 \text{ Hz} \\ 20 & \rightarrow & 20 \text{ Hz} \end{array}$

OPO extension:

- SH \rightarrow OPO SH extension range ER \rightarrow extended OPO signal
 - → extended OPO signal range (for T+ model only)
- FBC → fiber or fiber bundle coupling of OPO output without attenuator

110VAC → transformer for 110 V AC mains

TrigBox → synchronization box

Water-air cooling unit: AW10 \rightarrow for 10 Hz models AW20 \rightarrow for 20 Hz models

EM → OPO energy meter

 $H \rightarrow$ additional output for 1064 nm pump wavelength

 $\begin{array}{rcl} \mathsf{ATTN} & \to & \mathsf{OPO} \mbox{ attenuator} \\ \mathsf{ATTN/FBC} & \to & \mathsf{OPO} \mbox{ attenuator for FBC output} \\ \mathsf{ATTN/FBC/FS} & \to & \mathsf{OPO} \mbox{ attenuator for both FBC and free} \\ & & \mbox{ space outputs} \end{array}$

Ordering Information

Delivery	Products are made and dispatched within agreed term. Shipping charges are object of agreement between EKSPLA and customer.
Ordering	Orders may be placed by mail, fax or e-mail. All orders are object of General Sales Conditions, which can be found on www.ekspla.com . Mail orders should be sent to: EKSPLA, UAB Savanoriu Av. 237 LT-02300 Vilnius Lithuania Phone: +370 5 264 96 29 Fax: +370 5 264 18 09 E-mail: sales@ekspla.com Ask for quotation online at www.ekspla.com .
Certicate of Origin	All items shown in this catalogue are of Lithuanian Origin (EU). Certificate of Origin is available under request.
Warranty	All products are guaranteed to be free from defects in material and workmanship. The warranty period depends on the product and is object of agreement between EKSPLA and customer. Warranty period can be extended by separate agreement. EKSPLA does not assume liability for unproper installation, labour or consequential damages.
Specifations	Due to the constant product improvements, EKSPLA reserves its right to change specifications without advance notice.

For latest information visit www.ekspla.com.





Follow us on Linked in

Savanorių Av. 237 LT-02300 Vilnius Lithuania

ph. +370 5 264 96 29 fax +370 5 264 18 09 sales@ekspla.com www.ekspla.com



ISO9001 Certified

Find local distributor at www.ekspla.com



Revision number – 240111